

Introducing MyDispense to your curriculum:
Lessons from a Beginner

Celeste LY Ewig, PharmD, BCPPS, BCPS Lecturer, School of Pharmacy



Why use MyDispense in your curriculum?

- Case scenario based → reflects pharmacy practice
 - Allows students to apply their knowledge
- Simulates a real pharmacy environment- "virtual" experiential learning





Why do you use MyDispense in your curriculum?


- Pharmacy is universalcore concepts, skills, patients are also universal
- Why not?




Creating a MyDispense Hong Kong Instance



- ☐ Hong Kong based Prescribers
- ☐ Sample prescription and prescription layout
- ☐ HK Legal requirements







☐ Top 100 most commonly used medications in Hong Kong




Tailoring your MyDispense Instance





Tailoring your MyDispense Instance



CUHK LOGIN

For Office 365, @Link, LibrarySearch and more


Login with Student: Student-ID@link.cuhk.edu.hk

Staff: alias@cuhk.edu.hk
Alumni: alumni-ID@link.cuhk.edu.hk

Password: OnePass Password

Login ID

OnePass Password




Sign in

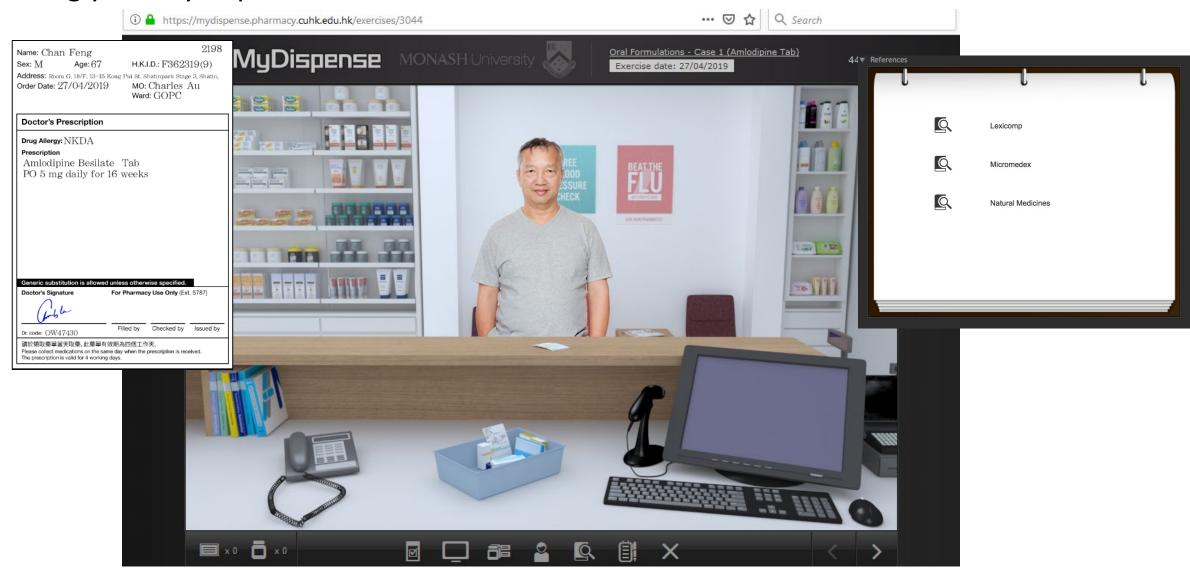
- Login Hel
- Change Current / Expired Password
- Maintenance Schedule
- Contact ITSC

(CADS Reference Number: 233)





Tailoring your MyDispense Instance



Designing Trial Cases

MyDispense CUHK

<u>User Video</u>

Preparing for Introduction

MyDispense CUHK

Manual

1. How?

Survey Student
Helpers

Trial Run with Student
Helpers

3. When?


Students' perception on the use of MyDispense

Duration of each exercise
Degree of complexity

MyDispense in our BPharm Curriculum







- 20 Prescription Exercises
- Exercises covered different dosage forms
- Students are expected to complete all exercises by a certain date (email pdf to teacher)

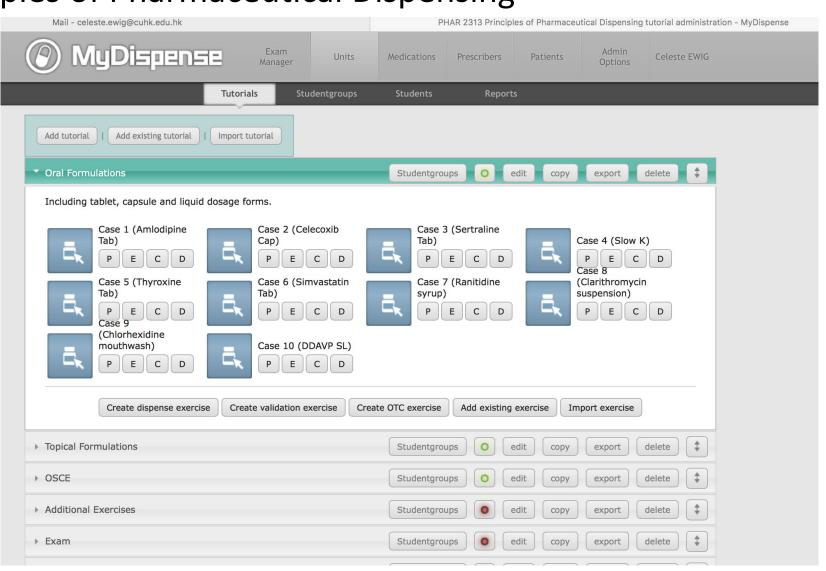
- One therapeutic module (Psych)
- Students are expected to complete cases before lecture for in class discussion



Yr 2 Curriculum: Principles of Pharmaceutical Dispensing

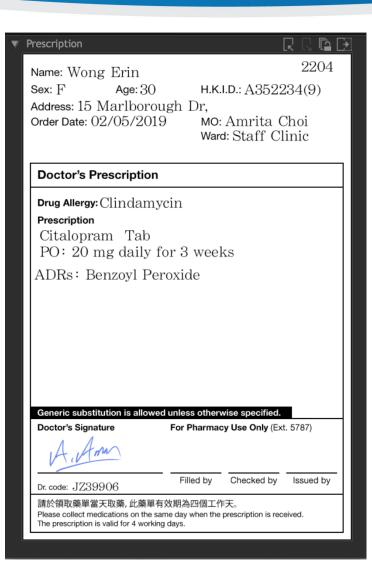
Learning Objectives:

- 1. Learn Rx abbreviations
- 2. Know how to interpret Rx instructions to a patient
- 3. Introduce various dosage formulations
- 4. Learn counseling points for each type of dosage formulations



Yr 3 Curriculum: Pharmacology and Therapeutics

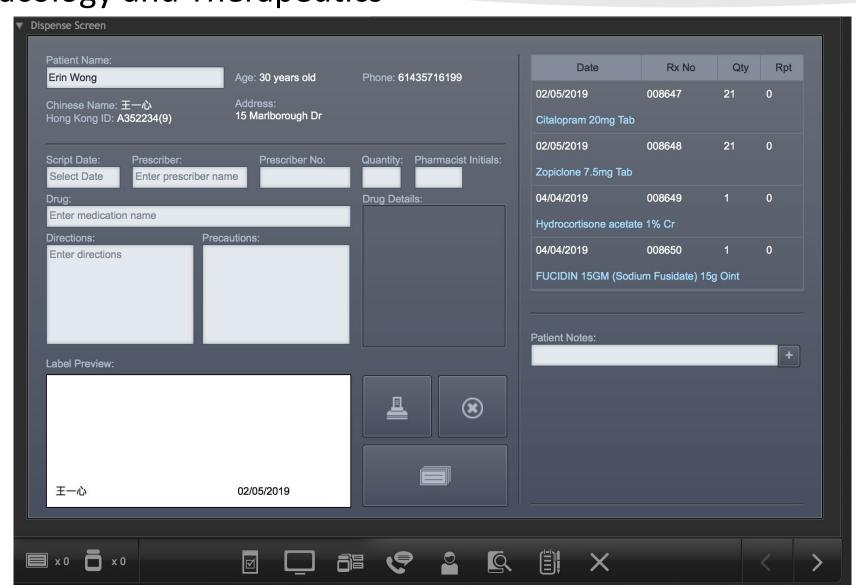




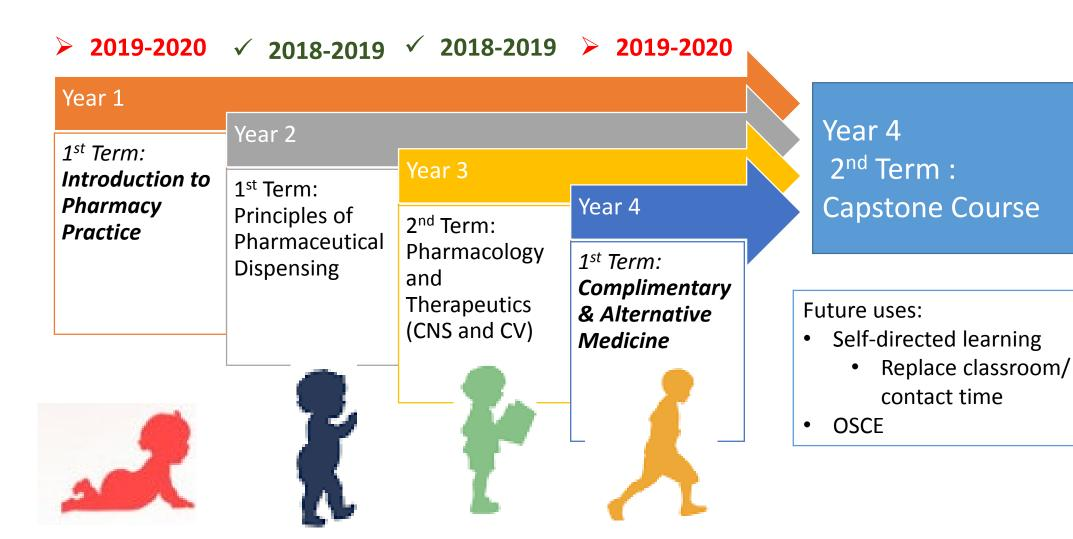
Yr 3 Curriculum: Pharmacology and Therapeutics

Learning Objectives (CNS Module):

- Understand the clinical use of CNS medications
- 2. Learn important clinical concepts
- Drug drug interactions
- Adverse effect detection and management
- Starting or stopping a medication
- Counseling points



Future Plans with MyDispense



Students' Feedback...

Best Aspects

- "It is convenient"
- "Easy to use"
- "I am able to learn outside of class"
- "I can practice my counseling"
- "Real-world patient cases/ real life simulation"
- "As a platform to apply knowledge learned"
- "Not constrained by time, we have enough time to check references"
- "Interesting"
- "Visually appealing"

Worst Aspects

- "The cases are repetitive"
- "The cases are too straight forward"
- "Very mechanical"
- "No wrong case"
- "Lots of time required to find the drug from the shelf"
- "Time consuming"
- "No specific instruction for each exercise"
- "Unclear patient counseling"
- "Interface is not user friendly"
- "Need to learn how to use MyDispense"

Students' Feedback

How could MyDispense be improved as a learning tool?

- "Make the cases more difficult"
- "Include problematic cases"
- "Consistent counseling notes"
- "Less modules"
- "Be more user-friendly"
- "Include extemporaneous compounding"
- "More explanation in the feedback"

- "Regular submission of exercise"
- "Provide feedback"
- "More functions can be added to MyDispense"
- "Make a mobile app"
- "Have voice over"
- "More clear instructions"

Lessons from a Beginner (My Feedback)

- 1. Consult a more experienced user who you can connect to
- 2. Find a willing colleague
- 3. Reach out to past students who are now practicing pharmacists to collect good exercises
- 4. Consider developing your own user manual/video
- 5. Gather a group of students to trial run the exercises to identify any problems
- 6. Plan for the unexpected







Thank you and Good luck!

Celeste LY Ewig, PharmD, BCPPS, BCPS Lecturer, School of Pharmacy

